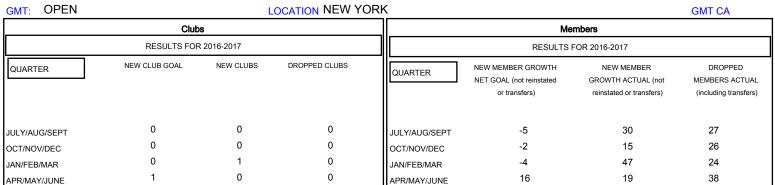
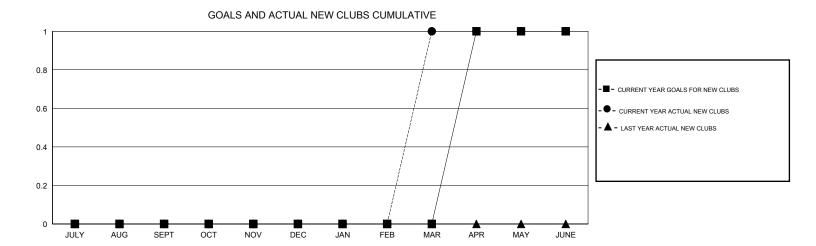


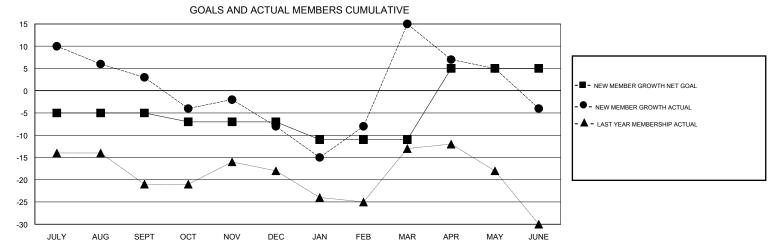
MONTHLY MEMBERSHIP PROGRESS REPORT

District 20 E1

Results as of: 6/30/2017







DROPPED CLUBS: 0 DROPPED MEMBERS		29 CLUBS OF 40 ADDED 1 OR MORE NEW MEMBERS	GENDER DISTRIB MALE FEMALE	1,059 (77.64%) 305 (22.36%)	
DECEASED	25	CLICK HERE FOR CHAILLATIVE	TOTAL FAMILY UNIT MEMBERS		221
CLUB CANCELLED OTHER	0 90	CLICK HERE FOR CUMULATIVE MEMBERSHIP DATA	FAMILY MEMBERS PAYING HALF 1:		111
TOTAL	115				